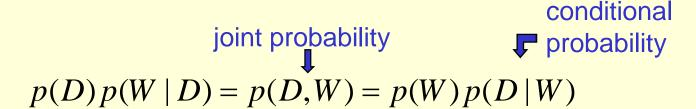
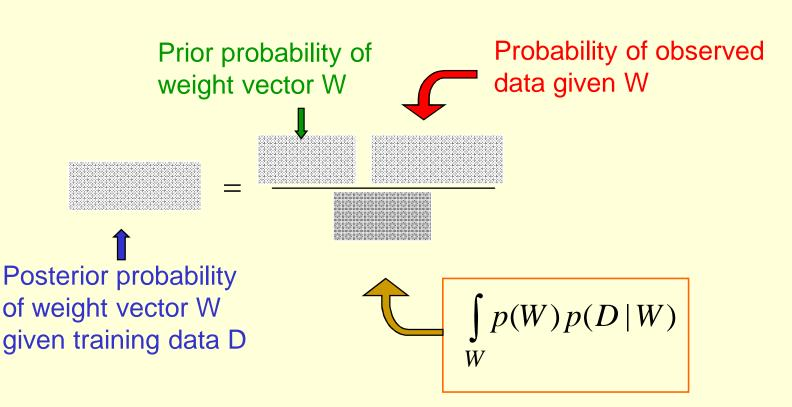
Neural Networks

Lecture 11 Bayesian learning continued

Bayes Theorem

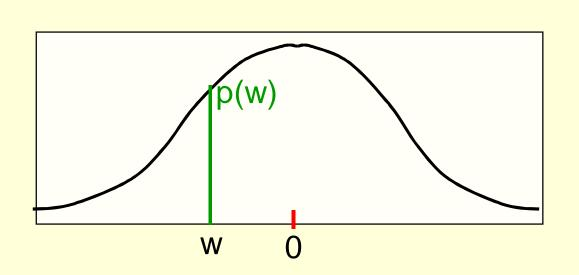




$$Cost = -\log p(W \mid D) = -\log p(W) - \log p(D \mid W) + \log p(D)$$

Maximum A Posteriori Learning

- This trades-off the prior probabilities of the parameters against the probability of the data given the parameters.
 It looks for the parameters that have the greatest product of the prior term and the likelihood term.
- Minimizing the squared weights is equivalent to maximizing the log probability of the weights under a zero-mean Gaussian prior.



$$p(w) = \frac{1}{\sqrt{2\pi}\sigma} e^{-\frac{w^2}{2\sigma_W^2}}$$

$$-\log p(w) = \frac{w^2}{2\sigma_W^2} + k$$

The Bayesian interpretation of weight decay

$$-\log p(W|D) = -\log p(D|W) - \log p(W) + \log p(D)$$

$$\downarrow \qquad \qquad \downarrow \qquad \qquad \qquad \qquad \downarrow \qquad \qquad \qquad \downarrow \qquad \qquad \qquad \qquad \downarrow \qquad \qquad \qquad \downarrow \qquad \qquad \qquad \qquad \downarrow \qquad \qquad$$



assuming that the model makes a Gaussian prediction



assuming a
Gaussian prior for
the weights

$$C = E + \frac{\sigma_D^2}{\sigma_W^2} \sum_i w_i^2$$

So the correct value of the weight decay parameter is the ratio of two variances. Its not just an arbitrary hack.

Estimating the variance of the output noise

- After we have learned a model that minimizes the squared error, we can find the best value for the output noise.
 - The best value is the one that maximizes the probability of producing exactly the correct answers after adding Gaussian noise to the output produced by the neural net.
 - The best value is found by simply using the variance of the residual errors.

Estimating the variance of the Gaussian prior on the weights

- After learning a model with some initial choice of variance for the weight prior, we could do a dirty trick called "empirical Bayes".
 - Set the variance of the Gaussian prior to be whatever makes the weights that the model learned most likely.
 - This is done by simply fitting a zero-mean
 Gaussian to the one-dimensional distribution of the learned weight values.

MacKay's quick and dirty method of choosing the ratio of the noise variance to the weight prior variance.

- Start with guesses for both the noise variance and the weight prior variance
- Do some learning
- Reset the noise variance to fit the residual errors
- Reset the weight prior varaince to fit the actual learned weights.
- Repeat until bored.

Full Bayesian Learning

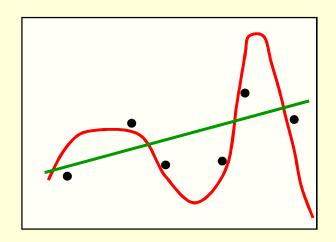
- Instead of trying to find the best single setting of the parameters (as in ML or MAP) compute the full posterior distribution over parameter settings
 - This is extremely computationally intensive for all but the simplest models (its feasible for a biased coin).
- To make predictions, let each different setting of the parameters make its own prediction and then combine all these predictions by weighting each of them by the posterior probability of that setting of the parameters.
 - This is also computationally intensive.
- The full Bayesian approach allows us to use complicated models even when we do not have much data

Overfitting: A frequentist illusion?

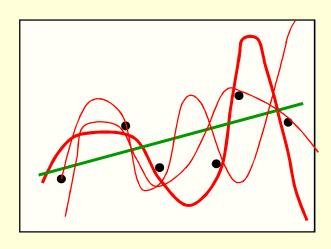
- If you do not have much data, you should use a simple model, because a complex one will overfit.
 - This is true. But only if you assume that fitting a model means choosing a single best setting of the parameters.
 - If you use the full posterior over parameter settings, overfitting disappears!
 - With little data, you get very vague predictions because many different parameters settings have significant posterior probability

A classic example of overfitting

- Which model do you believe?
 - The complicated model fits the data better.
 - But it is not economical and it makes silly predictions.



- But what if we start with a reasonable prior over all fifth-order polynomials and use the full posterior distribution.
 - Now we get vague and sensible predictions.
- There is no reason why the amount of data should influence our prior beliefs about the complexity of the model.



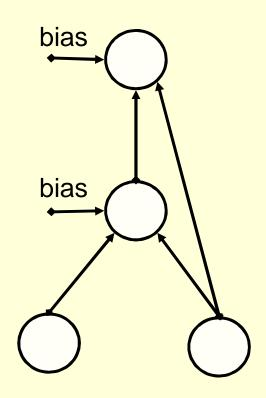
Approximating full Bayesian learning in a neural network

- If the neural net only has a few parameters we could put a grid over the parameter space and evaluate p(W | D) at each grid-point.
 - This is expensive, but it does not involve any gradient descent and there are no local optimum issues.
- After evaluating each grid point we use all of them to make predictions on test data
 - This is also expensive, but it works much better than ML learning when the posterior is vague or multimodal (this happens when data is scarce).

$$p(d_{test} | input_{test}) = \sum_{g \in grid} p(W_g | D) p(d_{test} | input_{test}, W_g)$$

An example of full Bayesian learning

- Allow each of the 6 weights or biases to have the 9 possible values [-2 : 0.5 : 2]
 - So there are 9^6 grid-points in parameter space.
- For each grid-point compute the probability of the observed outputs of all the training cases.
 - This is the likelihood term and is explained on the next slide
- Multiply the prior for each grid-point by the likelihood term and renormalize to get the posterior probability for each grid-point.
- Make predictions by using the posterior probabilities to average the predictions made by the different grid-points.



A neural net with 2 inputs, 1 output and 6 parameters

Computing the likelihood term for a logistic output unit

 The output of the logistic unit is the probability that the network assigns to the answer 1. It assigns the complementary probability to the answer 0.

$$y_{c} = f(input_{c}, W_{g})$$

$$p(output = d_{c} | input_{c}, W_{g}) = d_{c}y_{c} + (1-d_{c})(1-y_{c})$$

$$p(all training outputs | W_{g}) = \prod_{c} p(output = d_{c} | input_{c}, W_{g})$$

What can we do if there are too many parameters for a grid to be feasible?

- The number of grid points is exponential in the number of parameters.
 - So we cannot deal with more than a few parameters using a grid.
- If there is enough data to make most parameter vectors very unlikely, only a tiny fraction of the grid points make a significant contribution to the predictions.
 - Maybe we can just evaluate this tiny fraction
- It might be good enough to just sample weight vectors according to their posterior probabilities.

$$p(y_{test} \mid input_{test} \;, D) = \sum_{i} p(y_{test} \mid input_{test} \;, W_i)$$
 Sample weight vectors with this probability

One method for sampling weight vectors

- In standard backpropagation we keep moving the weights in the direction that decreases the cost
 - i.e. the direction that increases the log likelihood plus the log prior, summed over all training cases.
- Suppose we add some Gaussian noise to the weight vector after each update.
 - So the weight vector never settles down.
 - It keeps wandering around, but it tends to prefer low cost regions of the weight space.
- Amazing fact: If we use just the right amount of noise, and if we let the
 weight vector wander around for long enough before we take a
 sample, we will get a sample from the true posterior over weight
 vectors.
 - This is called a "Markov Chain Monte Carlo" method and it makes it feasible to use full Bayesian learning with hundreds or thousands of parameters.
 - There are related MCMC methods that are more complicated but more efficient (we don't need to let the weights wander around for so long before we get samples from the posterior).